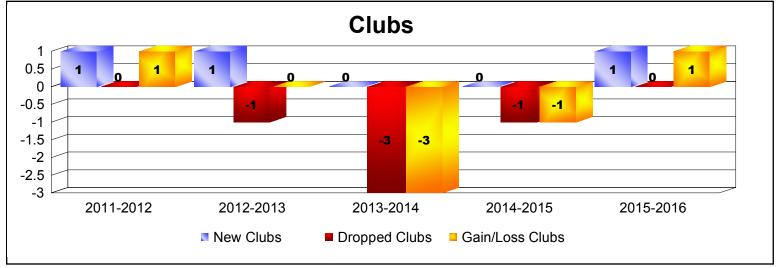
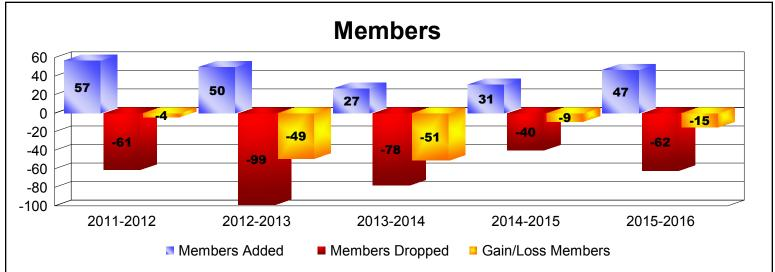
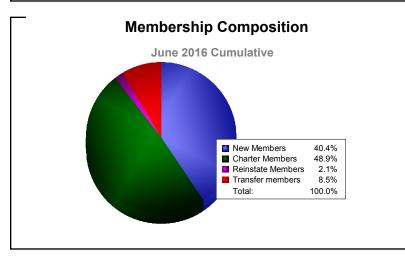
District 123

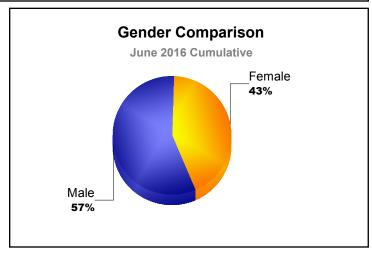
As of June 2016 Cumulative

Year	New Clubs	Dropped Clubs	Gain/ Loss Clubs	New Members	Charter Members	Reinstate Members	Transfer Members	Total Member Added	Total Members Dropped	Gain/ Loss Members
2011-2012	1	0	1	29	20	8	0	57	-61	-4
2012-2013	1	-1	0	26	24	0	0	50	-99	-49
2013-2014	0	-3	-3	15	3	5	4	27	-78	-51
2014-2015	0	-1	-1	18	4	6	3	31	-40	-9
2015-2016	1	0	1	19	23	1	4	47	-62	-15
Average	1	-1	0	21	15	4	2	42	-68	-26









MBR0065 Page 1 of 1 9/15/2016 10:45:36AM